

Kelston®

Drop-in Bathroom Sink K-2381-8

Features

- 8-inch center faucet holes.
- Overflow drain.
- Coordinates with other products in the Kelston collection.

Material

Vitreous china.

Installation

Drop-in

Recommended Products/Accessories

K-8998 P-Trap



ADA CSA B651

Codes/Standards

ASME A112.19.2/CSA B45.1 ADA ICC/ANSI A117.1 CSA B651

KOHLER® One-Year Limited Warranty

See website for detailed warranty information.

Available Colors/Finishes

Color tiles intended for reference only.

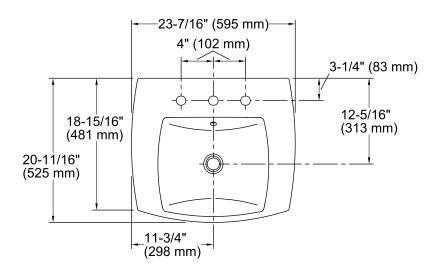
Color	Code	Description
	0	White
	96	Biscuit
	47	Almond
	NY	Dune
	95	Ice™ Grey
100	G9	Sandbar
	7	Black Black™

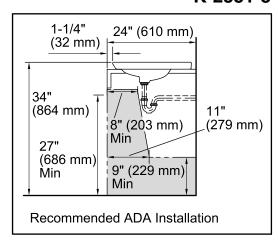


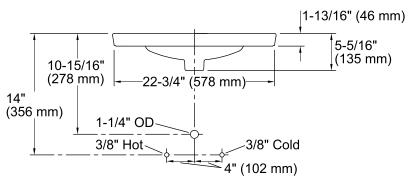


Kelston®

Drop-in Bathroom Sink **K-2381-8**









Technical Information

All product dimensions are nominal.

Bowl configuration: Single Installation: Drop-in

Bowl area (Only): Length: 15-3/8" (391 mm)

Width: 13-3/16" (335 mm)

Water depth: 1-7/8" (48 mm)

Number of deck holes: 3

Faucet hole spacing: 8" (203 mm)
Faucet hole(s): 1-3/8" (35 mm)
Drain hole: 1-3/4" (44 mm)

Template: 1081943-7, required, included

Notes

Install this product according to the installation instructions.

When installing with the K-2515 petite vanity, refer to the installation guide packed with the vanity.

NOTICE: Countertop manufacturer or cutter must use the cut-out template provided with the product, or a current one provided by Kohler Co. (call 1-800-4KOHLER). Kohler Co. is not responsible for cutout errors when the incorrect cut-out template is used.

ADA, CSA B651 compliant when installed to the specific requirements of these regulations.

