64" ELECTRA RESIN DOUBLE SLIPPER TUB

Cat. No. RTDSN64-OF-WH





L: 64" W: 32" H: 25-1/4"

Water depth: 17-1/2" to overflow

The following is recommended for RTDSN64-of soaking tubs:

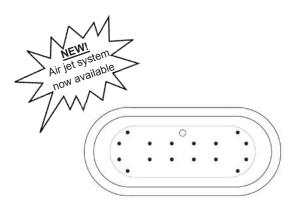
•Faucets: part #7082 or 7088

•Rigid, Freestanding Supplies: part #4502

•Freestanding tub fillers: part #7901,7922 or 7952

(Does not need bath supplies)

Gallon Capacity: 91
Shipping Weight: 415 lbs.
Empty Weight: 315 lbs.
Filled Weight: 1,075 lbs.



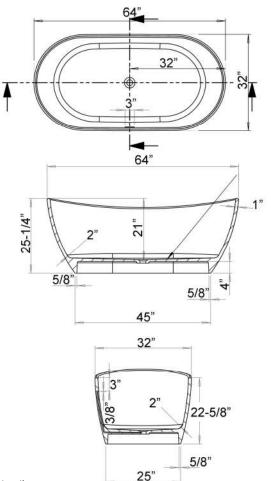
(Air jet configuration if system is added, more info on page 2.)

Features:

- ▶ Poly-resin blend is the same color throughout
- ▶1" thick at rim
- ► Available in Matte or Gloss finish
- No faucet holes
- ► Has overflow slot with built-in drain channel
- ► White drain included
- ► Tub is thoroughly inspected before shipment
- ▶ New: Air jet system now available, more info on page 2

Tub Colors:

WH Matte White WH-GL Gloss White



Cat. No. AIR KIT 1, AIR KIT 2





- A AIR JET Bottom air jets for maximum bubble action.
- B BLOWER -The heart of the massage system.
- C MANIFOLD Double back flow security prevention device.
- D FLEXIBLE PVC HOSING IAPMO certified.
- E MAIN AIR INTAKE HOSE High temperature and pressure resistant.

Air Kit is installed in tub before shipment

Features:

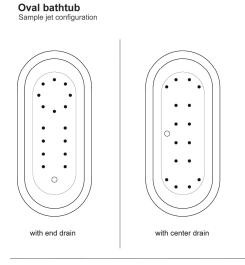
- ► 750 Watt blower motor operates system
- ▶ 300 Watt air heater warms air
- ► System powered by 120V
- ▶ 16 brass air jets placed in bottom of tub
- ► Each air jet has 24 holes
- ► Air jet caps available in white (AIR KIT 1) or black (AIR KIT 2)
- ► Includes 1¼" x 3' main air hose plus 11/4" x 9' extension hose
- ► Automatic system purge after each use
- ► Automatic safety timer turns off system after 20 minutes
- ► Includes water tight remote control
- ► Compatible with most acrylic, copper and resin tubs with no feet
- ▶ Not available with cast iron tubs or tubs with feet

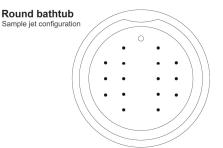
INSIDE TUB VIEW - WILL VARY BY TUB DESIGN

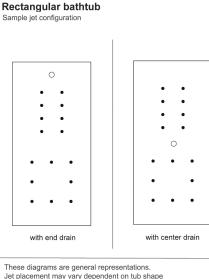




Remote







Jet placement may vary dependent on tub shape

